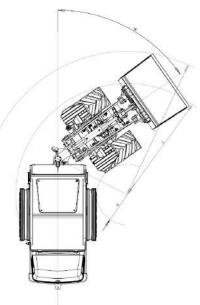
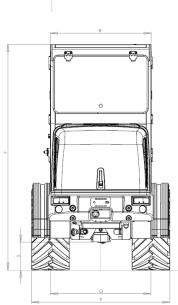
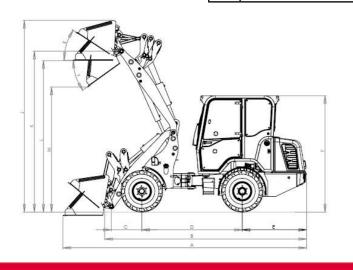
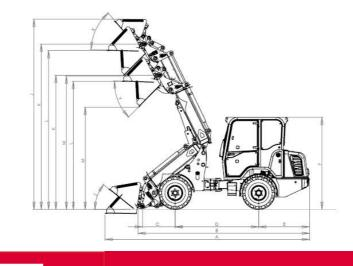
THALER





		3248/A	3248/TA			
Α	Total length with shovel	4731 mm	5021 mm			
В	Total length without shovel	3923 mm	4212 mm			
С	Axle middle to shovel pivot pin	592 mm	800 mm			
D	Wheel base	1950 mm	2050 mm			
E	Rear overhang	1249 mm	1249 mm			
F	Height over Rops-Fops protection cage	2260 mm	2260 mm			
J	Total working height	3739 mm	4664 mm			
K	max. height over shovel pivot pin	3122 mm	3292/4056 mm			
L	Load-over height	2950 mm	3142/3897 mm			
М	max. dumping height	2273 mm	2508/3272 mm			
0	Digging depth	45 mm	40 mm			
Р	Total width – standard tires	1160 mm	1386 mm			
Q	Track width	1006 mm	1006 mm			
R	Width over Rops-Fops-Cage	1010 mm	1010 mm			
S	Ground clearence	280 mm	280 mm			
T	Maximum radius (external)	2694 mm	2574 mm			
U	Radius over outer edge	2382 mm	2967 mm			
V	Inside turning radius	1150 mm	1257 mm			
W	Angle of articulation	55°	55°			
X	Roll back angle at maxi. lifting height	44°	47°			
Y	Maximum dumping angel	39°	47°			
Z	Rollback angle in ground position	40°	39°			
	Weight on front axle	690 kg	800 kg			
	Weight on rear axle	1900 kg	1900 kg			
	Empty weight	2600 kg	2700 kg			
	Operating weight	2900 kg	3000 kg			







3248/A 3248/TA option: cabin version



The THALER - Loader with system.
We understand what you need.

Dealer

Thaler GmbH & Co. KG Weidinger Straße 24 84570 Polling

Tel: +49 (0)8633 50550-0 Fax: +49 (0)8633 50550-10 info@hoflader.com www.hoflader.com For multi-purpose use Top class quality Simply convincing

4-post-Fops-Rops protection cage

Standard Equipment: the Fops-Rops-Protection roof in new design for permant operator's security comfortable, adjustable seat with security belt.



Adjustable steering column Multifunctionnal jostick with rocker switch (3 positions: FW/N/BW) for precise operations, including an internal locking system.

Standard equipment also - 3rd hydraulic function on the lifting arm with crank in one pressure position as well as in the neutral position.

Engineering of the centre pivoting articulation

Heavy duty engineering and design for a long life-expectation, also on rough ground. The two hydraulic rams in the centre articulation are ensuring a smooth and secure steering with a maximum articulation angle of 55°.

Further particularities

Well-thought protection of all key components due to the frame mode contruction.

A very big dumping angle at maximum height ensures easy emptying oft he shovel.

Unbelievably strong for that small size oft he 3248, capable to work in small and tiny spaces.

Powerful transmission with drive shaft and planetary gears in the axles. Wear-free multi-disc brake in oil bath.

Longitudinally mounted 4-cyl.-Yanmar Engine with a good accessibility for maintenance.









- Vibration dampening system mounted under the operator's platform
- To the side tiltable operator's platform
- Main battery swith behind the seat
- Double skin engine bonnet in new design made out of ABS/PMMA
- LED working lights, 2 in the front, 1 in the rear
- Option: spacious cabin











3248/TA

Benefit also from our many years lasting experience in building wheeled loader with telescopic lifting boom.

ETHALER LOADER

3248/TA

The wheeled loader with telescopic lifting boom 3248/TA sets new standards in its category:

- Best weight distribution and control, even in the total working height of 4620 mm
- Telescopic arm mounted with wear resistant hardplastic sliding plates
- Standard equipment: multifonctional joystick with all necessary controls
- operator's platform with improved ergonimics for an easy working day
- Option: limited slip control (40 %) for proper handling and moving even in muggy conditions









- To the side tiltable operator's platform
- Plane foot space and spacious legroom
- 4-cyl. Yanmar engine with 48 HP
- Main battery switch behind the seat
- Multi-disc brake in oil bath
- greasing niples reachable from outside
- Casting weight for a perfect weight distribtion, in particular for heavy loads









High dynamic stability, even with the telescopic boom out



Longitudinally mounted Yanmar Engine offering good accessibility

Cabin 3248

Both models 3248/A and 3248/TA are available with a cabin!

The in-house made and silenced cabin has a nice design and offers a spacious interior and very good alround visibility.

Easy working day in a spacious cabin with Vibration dampening and noise insulation.

Standard equipment:

- Heating system
- Efficient ventilation system
- Two Large access doors, fully glazed, with an opening angle of 180° and a latch, either only for the window, either for the whole door.
- Openable rear window
- LED working lights, 2 in the front, 1 in the rear



Height over cabin: 3248/A 2260 mm 3248/TA 2260 mm

Empty weight with cabin: 3248/A 2700 kg 3248/TA 2800 kg







Option: Rotating flashing beacon



LOADER

Technical data:

Motor	3248/A	3248/TA		
Engine make 4 cylinder Yanmar with 3000 Revs/min	35,4 KW 48 HP			
Displacement	2190 cm ³			
Transmission	Hydrostatic			
Tires	10.75-15,3	400/50-15,3		
Working brake	Hydrostatic			
Parking brake	Wear-free multi	-disc brake in oil bath		
Working hydraulic systems	51 ltr. / 180 bar			
Steering system	Full hydraulic star articulated steering system with pendular in the rear axle			
Speed	20 km/h			
Electrical system	12 V			
Fuel tank	50 ltr.			
Hydraulic oil tank	40 ltr.			

	3248/A		3248/TA		
			Telescopic arm in	Telescopic arm out	
Lifting capacities	2500 kg		2500 kg		
Tipping load – shovel	straight	2200 kg	2200 kg	1200 kg	
lift gear horizontal	articulated	1700 kg	1600 kg	900 kg	
Tipping load- palet forks	straight	2000 kg	2000 kg	1000 kg	
lift gear horizontal	articulated 55°	1500 kg	1500 kg	700 kg	

Download videos:

http://www.hoflader.com/index.php.Video.html

For the operation of the Thaler Loader the cabin is equipped with all necessary elements.

Of course, the handlers are also available with a lighting system for public road use.



Made in Bavaria/Germany